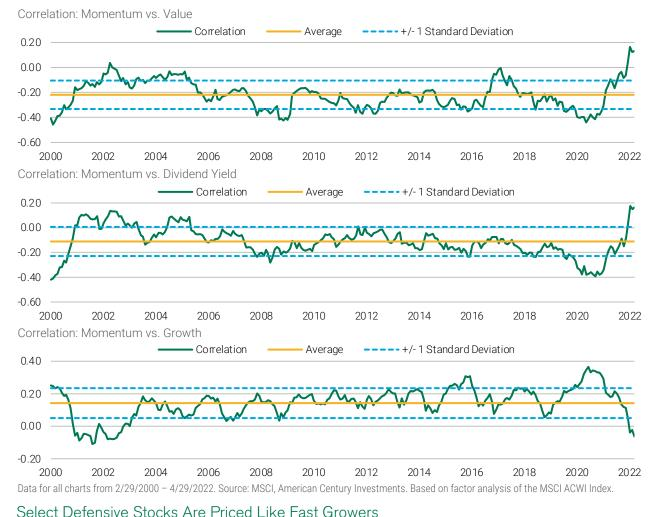


Global Stocks: Is Value's Outperformance Peaking?

May 2022	Notes from the Global Growth Equity Desk		
	Key Takeaways		
Ted Harlan, CFA	 Growth underperformance appears overextended given expectations that economic growth will slow and inflation risk will moderate. 		
Portfolio Manager Vice President	 The extreme shift in momentum in favor of value and dividend yield factors has left investors underappreciating earnings growth and overpaying for defensiveness. 		
	 We expect continued volatility and will be sticking with proven approaches and long-term strategies. 		
Bernard Chua, CFA Sr. Client Portfolio Manager Vice President	Investor sentiment remains gloomy. Ongoing supply chain disruptions, lockdowns in China, and war-related food and fuel shortages are weighing on businesses and investors alike. These issues have aggravated worries that persistently higher inflation and the Fed's effort to contain it will trigger a recession or even stagflation.		
While the rotation into the more defensive categories	The U.S. 10-year Treasury yield almost doubled from 1.6% at the end of 2021 to around 3% by the end of April 2022. Equity markets have sold off alongside rates and credit. The MSCI All Country World Index, a measure of global equity performance, is down 13% year-to-date as of 4/30/2022.		
may continue, we see indications the shift away from growth may be peaking	So far this year, only a handful of industries have delivered positive results — chiefly energy, mining and tobacco producers. They are heavily represented in value indices and help explain value's recent outperformance.		
from growth may be peaking.	Conversely, companies with growth profiles have been the worst hit. Traditional growth sectors, including consumer discretionary, media and information technology, have led the underperformers.		
	The Correlation of Momentum and Value Factors Are at 20- Year Highs		
	While the rotation into the more defensive categories may continue, we see indications the shift away from growth may be peaking. For example, Figure 1 shows how the correlation of value and dividend yield factors to momentum is at levels not seen since the tech crash in 2001. Meanwhile, the correlation of growth factors to momentum has headed the opposite direction.		





The strong outperformance of perceived defensive businesses in the food and household goods categories has resulted in a rerating of those stocks. In some instances, low structural growers are trading at multiples comparable to those of fastergrowing companies. See Figure 2.

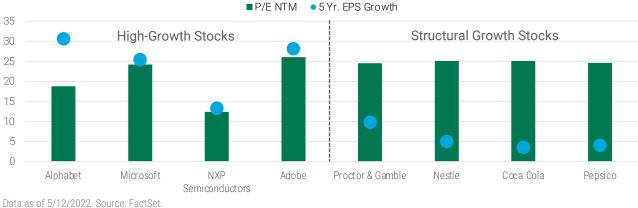


Figure 2 | Notable Growth Stocks Trading at Similar Multiples With Slow Structural Drivers

Inflationary Pressure May Be Peaking

The higher inflation and rising interest rates we've experienced tend to be less of a headwind for value stocks. Looking ahead, we expect economic growth to slow and inflationary pressures to stabilize. We think this will put a greater premium on companies that can sustain their earnings growth in this environment and create a more positive backdrop for growth stocks.

Still, the timing of when inflationary pressures might ease remains highly uncertain. The prices of copper and other commodities have already fallen from recent peaks, but pricing remains elevated in areas like travel (airlines, car rentals) and the labor market.

We believe there are early indications that inflationary pressures are starting to wane. For example, **Figure 3** shows how monthly U.S. CPI less food and energy appears to be past its peak levels.



Figure 3 | U.S. Inflation – Core CPI

Data from 1/31/2017 – 4/29/2022. Source: FactSet, U.S. Department of Labor, U.S. Bureau of Economic Analysis.

As **Figure 4** illustrates, U.S. 10-year breakeven rates, a market-implied future inflation rate derived from the price difference between Treasuries and TIPS, have also turned lower after rising through the majority of the first quarter.





In the labor markets, the availability of workers remains tight but the four-week average for unemployment claims has recently ticked up. Similarly, ADP reported that small business hiring has started to slow after strong hiring growth over the last few years. We've also seen some layoffs or hiring freezes announced at tech companies such as Carvana, Vroom and Twitter.



Figure 5 | U.S. Weekly Unemployment Claims

Housing Market May Be Poised to Cool

Housing is the largest component of both the Personal Consumption Expenditures Price Index and Consumer Price Index. It's also been one of the hottest segments of the U.S. economy due to attractive mortgage rates and tight inventory. However, we think there are indications these tailwinds may be starting to ebb.

For example, mortgage rates have begun to rise, and we've seen evidence that tight housing inventories may be loosening. In absolute terms, the number of available houses remains low compared to historical trends. However, Figure 6 shows that the growth of active listings on a year-over-year basis has turned up compared to nearly three years of decline.

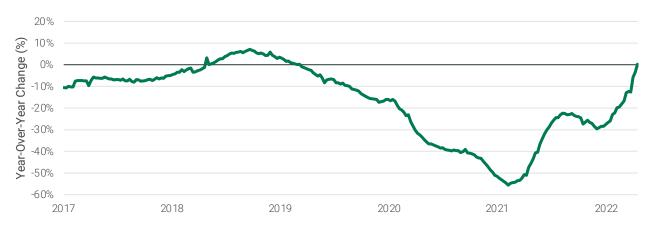


Figure 6 | Weekly Active Listings

Don't Overreact

As higher rates begin to bite and take inflation lower, we would expect the growth underperformance to plateau. We would caution, however, that timing factor performance and forecasting inflation are extremely difficult. In periods of market volatility, it is important not to overreact and stick with long-term investment strategies.

The opinions expressed are those of American Century Investments (or the portfolio manager) and are no guarantee of the future performance of any American Century Investments' portfolio. This material has been prepared for educational purposes only. It is not intended to provide, and should not be relied upon for, investment, accounting, legal or tax advice.

References to specific securities are for illustrative purposes only, and are not intended as recommendations to purchase or sell securities. Opinions and estimates offered constitute our judgment and along with other portfolio data, are subject to change without notice.

No offer of any security is made hereby. This material is provided for informational purposes only and does not constitute a recommendation of any investment strategy or product described herein. This material is directed to professional/institutional clients only and should not be relied upon by retail investors or the public. The content of this document has not been reviewed by any regulatory authority.

This promotion has been approved with limitations, in accordance with Section 21 of the Financial Services and Markets Act, by American Century Investment Management (UK) Limited, which is authorised and regulated by the Financial Conduct Authority. This promotion is directed at persons having professional experience of participating in unregulated schemes and units to which the communication relates are available only to such persons. Persons who do not have professional experience in participation in unregulated schemes should not rely on it.

American Century Investment Management (UK) Limited is registered in England and Wales. Registered number: 06520426. Registered office: 12 Henrietta Street, 4th Floor, London, WC2E 8LH.

American Century Investment Management (Asia Pacific) Limited currently holds Type 1 and Type 4 registrations from the Securities and Futures Commission (SFC). American Century Investment Management, Inc. is not registered with the SFC.

The material in this document is published for general informational purposes only. This document is not designed for the purpose of providing financial product or investment advice. The information contained in this document does not take into account your particular investment objectives, financial situation or investment needs. You should seek personal financial product or investment advice and consider whether the information contained in this [document] is appropriate to your particular investment objectives, financial needs before making an investment decision.

American Century Investment Management Inc. is exempt from the requirement to hold an Australian financial services license under the Corporations Act in respect of the financial services it will provide and it is regulated by the SEC under U.S. laws which differ from Australian laws.

American Century Investment Management, Inc. is not authorised by is registered by the German Federal Financial Supervisory Authority (Bundesanstalt für Finanzdienstleistungsaufsicht (BaFin)).

American Century Investments (EU) GmBH is registered with the German Federal Financial Supervisory Authority (Bundesanstalt für Finanzdienstleistungsaufsicht (BaFin)).

American Century Investments ®

4500 Main Street	330 Madison Avenue	1665 Charleston Road	2121 Rosecrans Avenue
Kansas City, MO 64111	New York, NY 10017	Mountain View, CA 94043	El Segundo, CA 90245
1-866-628-8826	1-866-628-8826	1-866-628-8826	1-866-628-8826
2 Ice House Street	12 Henrietta Street	1 Farrer Place	Taunusanlage 8
Central, Hong Kong	London, WC2E 8LH	Sydney, NSW 2000	60329 Frankfurt, Germany
+852 3405 2600	+44 20 7024 7080	+61 2 8823 3403	+49 69 8088 5501